

Energy Consumption Optimization of Parallel Applications with Iterations using CPU Frequency Scaling

PhD Dissertation Defense

Ahmed Badri Muslim Fanfakh

Under the supervision of:
Raphaël COUTURIER and Jean-Claude CHARR
UBFC - FEMTO-ST - DISC Dept. - AND Team
17 October 2016











Outline

- Introduction and Problem definition
- 2. Motivations
- 3. Energy optimization of a homogeneous platform
- 4. Energy optimization of a heterogeneous platform
- 5. Energy optimization of asynchronous applications
- 6. Conclusions and Perspectives




Introduction and problem definition

To get more computing power:

1) Increase the frequency of a processor. (limited due to overheating)

2) Use more nodes.
The supercomputer Tianhe-2 has more than 3 million cores and consumes around 17.8 megawatts.







Techniques for energy consumption reduction

1) Switch-off idle nodes method



Techniques for energy consumption reduction

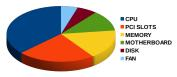
2) Dynamic Voltage and Frequency Scaling (DVFS)



Motivations

Why we used the DVFS method:

 The CPU is the component that consumes the highest amount of energy in a node ¹.



- DVFS reduces the energy consumption while keeping all the nodes working.
- It has a very small overhead compared to switching-off the idle nodes.

Challenge and Objective

Challenge: DVFS is used to reduce the energy consumption, but it also degrades the performance of the CPU.

Objective: Applying the DVFS to minimize the energy consumption while maintaining the performance of the parallel application.

¹ Fan, X., Weber, W., and Barroso, L. A. 2007. Power provisioning for a warehouse-sized computer.



The first contribution



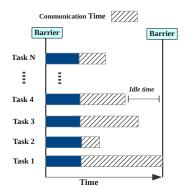


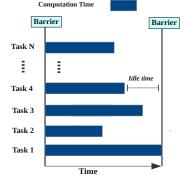
Objectives

- Study the effect of the scaling factor on the energy consumption and performance of parallel applications with iterations.
- Discovering the energy-performance trade-off relation when changing the frequency of the processor.
- Proposing an algorithm for selecting the scaling factor that produces the optimal trade-off between the energy consumption and the performance.
- Comparing the proposed algorithm to existing methods.



Execution of synchronous parallel tasks





(a) Synchronous imbalanced communications

(b) Synchronous imbalanced computations



Energy model for a homogeneous platform

The power consumed by a processor divided into two power metrics: the dynamic (P_d) and static (P_s) power.

$$P_{d} = \alpha \cdot CL \cdot V^{2} \cdot F \tag{1}$$

Where:

α: switching activityV: the supply voltage

CL: load capacitanceF: operational frequency

$$P_{s} = V \cdot N_{trans} \cdot K_{design} \cdot I_{Leak}$$
 (2)

Where:

V: the supply voltage.

K_{design}: design dependent parameter.

N_{trans}: number of transistors.

I_{leak}: technology dependent parameter.



Energy model for a homogeneous platform

orm •

The frequency scaling factor is the ratio between the maximum and the new frequency, $S = \frac{F_{max}}{F_{new}}$.

Rauber and Rünger's energy model

$$E = P_d \cdot S_1^{-2} \cdot \left(T_1 + \sum_{i=2}^{N} \frac{T_i^3}{T_1^2} \right) + P_s \cdot S_1 \cdot T_1 \cdot N$$

 S_1 : the maximum scaling factor.

 P_d : the dynamic power.

P_s: the static power.

 T_i : the execution time of the slower task.

 T_i : the execution time of task i.

N: the number of nodes.

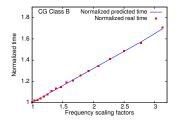


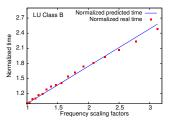
Performance evaluation of MPI programs



Execution time prediction model

$$T_{new} = T_{MaxCompOld} \cdot S + T_{MinCommOld}$$

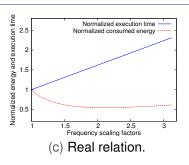


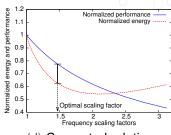


The maximum normalized error for CG=0.0073 (the smallest) and LU=0.031 (the worst).



Performance and energy reduction trade-off





(d) Converted relation.

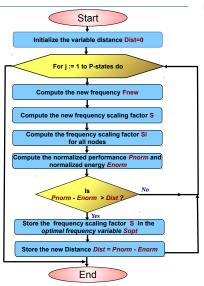
Where: $Performance = execution time^{-1}$

Our objective function

$$\textit{MaxDist} = \max_{j=1,2,...,F} (\overbrace{P_{Norm}(S_j)}^{\textit{Maximize}} - \overbrace{E_{Norm}(S_j)}^{\textit{Minimize}})$$



Scaling factor selection algorithm





Scaling algorithm example






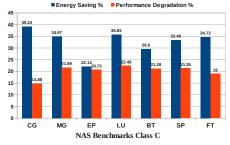
Experimental results

- The experiments were executed on the simulator SimGrid/SMPI v3.10.
- The proposed algorithm was applied to the NAS parallel benchmarks.
- Each node in the cluster has 18 frequency values from 2.5 GHz to 800 MHz.
- The proposed algorithm was evaluated over the A, B and C classes of the benchmarks using 4, 8 or 9 and 16 nodes respectively.
- $P_d = 20W, P_s = 4W$.




Experimental results



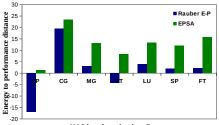




Results comparison



$$S_{opt} = \sqrt[3]{\frac{2}{N} \cdot \frac{P_{dyn}}{P_{static}} \cdot \left(1 + \sum_{i=2}^{N} \frac{T_i^3}{T_1^3}\right)}$$





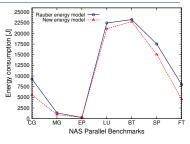


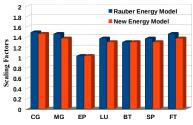
The proposed new energy model





Comparing the new model with Rauber's model







The second contribution

Energy optimization of a parallel application with iterations running over a Heterogeneous platform

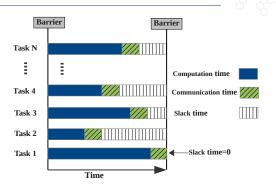


Objectives

- Proposing new energy and performance models for message passing applications with iterations running over a heterogeneous platform (cluster or Grid).
- Studying the effect of the scaling factor S on both the energy consumption and the performance of message passing iterative applications.
- Computing the vector of scaling factors (S₁, S₂, ..., S_n) producing the optimal trade-off between the energy consumption and the performance.



The execution time model



The execution time prediction model

$$T_{new} = \max_{i=1,2,\dots,N} (TcpOld_i \cdot S_i) + \min_{i=1,2,\dots,N} (Tcm_i)$$
 (3)

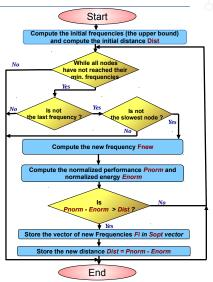
Where: Tcm = communication times + slack times



The energy model for heterogeneous cluster



The scaling algorithm for heter. cluster



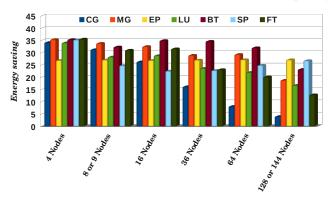


The scaling algorithm example





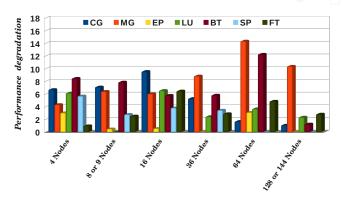
The simulation results



On average, it reduces the energy consumption by 29% for the class C of the NAS Benchmarks executed over 8 nodes



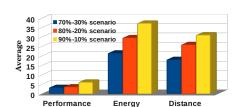
The simulation results




On average, it degrades by 3.8% the performance of NAS Benchmarks class C executed over 8 nodes



The results of the three power scenarios

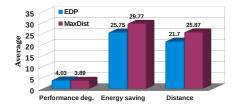


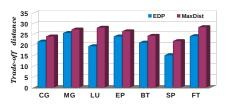




Comparing the objective function to EDP

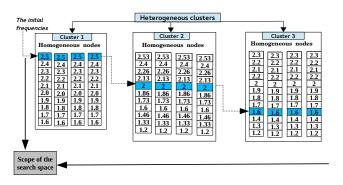
EDP is the products between the energy consumption and the delay.







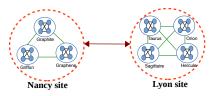
The grid architecture



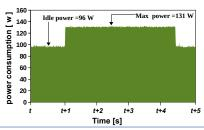


Experiments over Grid'5000

The experiments were conducted using three clusters distributed over one or two sites.



Grid'5000 power measurement tools were used.



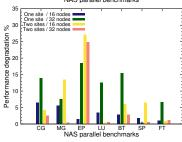


Experiments over Grid'5000

The average energy saving = 30%

45 One site / 16 nodes One site / 32 nodes One

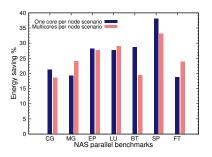
The average performance degradation = 3.2%

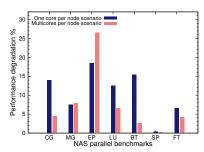




Experiments over Grid'5000

One core and Multi-cores per node results:





Using multi-cores per node scenario decreases the computations to communications ratio.



The third contribution



Energy optimization of asynchronous iterative message passing applications



Problem definition

The execution of a synchronous parallel iterative application over a grid



Problem definition

The execution of an asynchronous parallel iterative application over a grid

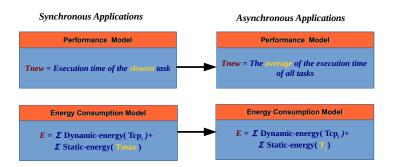


Solution

Using asynchronous communications with DVFS

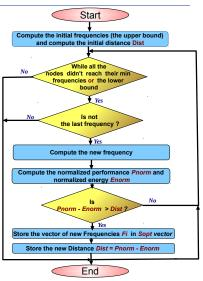


The performance and the energy models





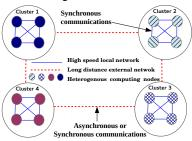
The scaling algorithm for Asynch. applications





The experiments

The architecture of the grid:

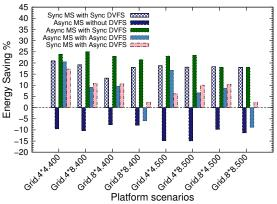


- Applying the proposed algorithm to the asynchronous iterative message passing multi-splitting method.
- Evaluating the application over the simulator and Grid'5000.



The simulation results

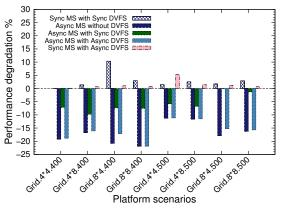




The average energy saving = 22%



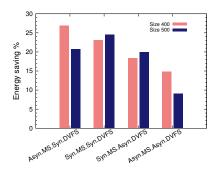
The simulation results

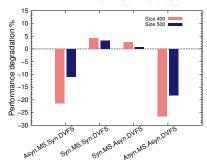


The average speed-up = 5.72%



The Grid'5000 results

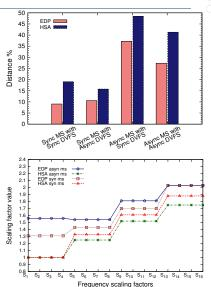




The average energy saving = 26.93%, the average speed-up = 21.48%



The comparison results





Conclusions

- ➤ Three new energy consumption and performance models were proposed for synchronous or asynchronous parallel applications with iterations running over homogeneous and heterogeneous clusters or grids.
- ➤ A new objective function to optimize both the energy consumption and the performance was proposed.
- New online frequency selecting algorithms for clusters and grids were developed.
- ➤ The proposed algorithms were applied to the NAS parallel benchmarks and the Multi-splitting method.
- ➤ The proposed algorithms were evaluated over the SimGrid simulator and over the Grid'5000 testbed.
- ➤ All the proposed methods were compared to either Rauber and Rünger's method or to the EDP objective function.



Publications



- Ahmed Fanfakh, Jean-Claude Charr, Raphaël Couturier, Arnaud Giersch. Optimizing the energy consumption of message passing applications with iterations executed over grids. *Journal of Computational Science*, 2016.
- [2] Ahmed Fanfakh, Jean-Claude Charr, Raphaël Couturier, Arnaud Giersch. Energy Consumption Reduction for Asynchronous Message Passing Applications. *Journal* of Supercomputing, 2016, (Submitted)

Conference Articles

- Jean-Claude Charr, Raphaël Couturier, Ahmed Fanfakh, Arnaud Giersch. Dynamic Frequency Scaling for Energy Consumption Reduction in Distributed MPI Programs. ISPA 2014, pp. 225-230. IEEE Computer Society, Milan, Italy (2014).
- [2] Jean-Claude Charr, Raphaël Couturier, Ahmed Fanfakh, Arnaud Giersch. Energy Consumption Reduction with DVFS for Message Passing Iterative Applications on Heterogeneous Architectures. *The* 16th *PDSEC*. pp. 922-931. IEEE Computer Society, INDIA (2015).
- [3] Ahmed Fanfakh, Jean-Claude Charr, Raphaël Couturier, Arnaud Giersch. CPUs Energy Consumption Reduction for Asynchronous Parallel Methods Running over Grids. The 19th CSE conference. IEEE Computer Society, Paris (2016).



Perspectives

- ➤ The proposed algorithms should take into consideration the variability between some iterations.
- ➤ The proposed algorithms should be applied to other message passing methods with iterations in order to see how they adapt to the characteristics of these methods.
- The proposed algorithms for heterogeneous platforms should be applied to heterogeneous platforms composed of CPUs and GPUs.
- Comparing the results returned by the energy models to the values given by real instruments that measure the energy consumptions of CPUs during the execution time.





Thank you for your attention

Questions?

